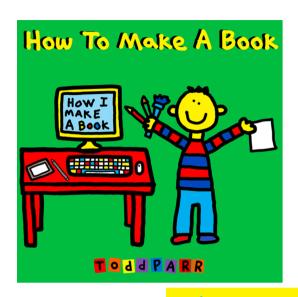
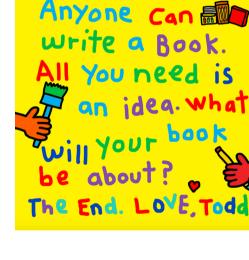
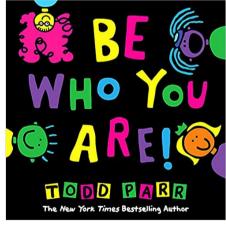

TODD PARR - PART 1 AUTHOR AND ILLUSTRATOR SPOTLIGHT

Using language in creative and playful ways helps us understand how language works. Listening and speaking builds our understanding and helps us to learn.











GATHER MATERIALS

- Paper, coloured construction paper or one of your pre made books
- Writing and drawing tools
- · Alphabet chart

LISTEN AND THINK

Read along with author and illustrator Todd Parr as he shares his many books. Listen to at least 3 of his books and notice the way he creates his illustrations.

- It's Okay to Be Different
- Be Who You Are
- The Peace Book
- The Don't Worry Book
- The Cars and Trucks Book
- Do's and Don'ts

CREATE & SHARE

View or download Todd's How To Make A Book here

- Make your own book using Todd Parr's colourful illustration style.
- Write words to match your pictures listening for all the sounds you hear as you write. Remember to start with a capital letter and end with a period.
- Share your book and tell someone your story.

GO BEYOND

Learn how to draw faces in the style of Todd Parr here.