

KINDERGARTEN FEB.8-12: LITERACY INVITATION A BOX FULL OF STORIES! IT'S NOT A BOX, IT'S A...


Using language in creative and playful ways helps us understand how language works. Language and story can be a source of creativity and joy. Through listening and speaking, we connect with others and share our world.














GATHER MATERIALS

- Paper
- Drawing and writing tools
- Alphabet chart

LISTEN AND IMAGINE

Listen and read along with some of these stories about the imaginative potential of boxes. Before listening, imagine what you might do with a box. How might a box become part of your play?

- <u>A Box Story</u>
- What To Do With A Box
- <u>Not A Box</u>
- <u>The Nowhere Box</u>
- <u>A Fox Found A Box</u>
- Clancy and Millie and the Very Fine House
- On Sudden Hill

CREATE AND SHARE

- Using inspiration from these stories, think about how you might use a box. Be creative and "think outside the box" (use your imagination).
- Make a plan for your box by drawing and labeling your design.
- Don't forget to include a drawing of yourself and what you might be doing with your reimagined box.

GO BEYOND

Clancy and Millie use moving boxes to create all kinds of things – a tower, a train, and a "very fine house". You might want to try building your own box houses, small enough for your toys to visit or live in. If you have a very large box, perhaps you could make a box house big enough to sit inside with a pillow, a cuddly toy and a good book.Make your own box houses with help from an adult <u>here.</u>